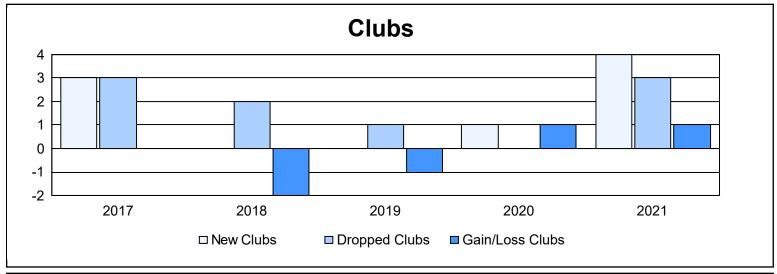
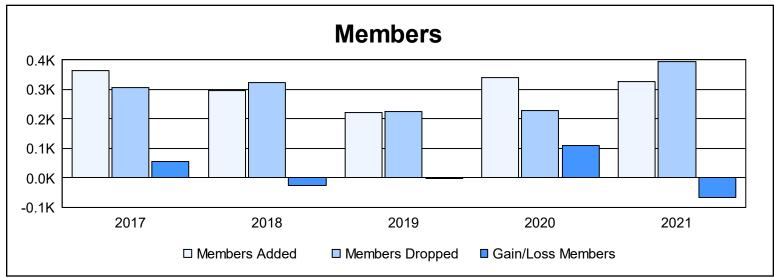
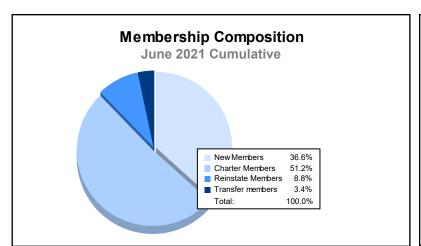
District 4 L2

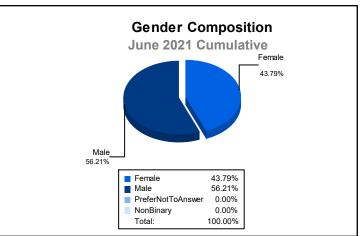
As of June 2021 Cumulative

Year	New Clubs	Dropped Clubs	Gain/ Loss Clubs	New Members	Charter Members	Reinstate Members	Transfer Members	Total Member Added	Total Members Dropped	Gain/ Loss Members
2016-2017	3	3	0	221	79	57	6	363	308	55
2017-2018	0	2	-2	222	16	56	4	298	325	-27
2018-2019	0	1	-1	194	5	18	6	223	225	-2
2019-2020	1	0	1	191	104	34	11	340	229	111
2020-2021	4	3	1	120	168	29	11	328	395	-67
Average	2	2	0	190	74	39	8	310	296	14









MBR0065 Page 2 of 2 2/5/2022 4:56:38AM